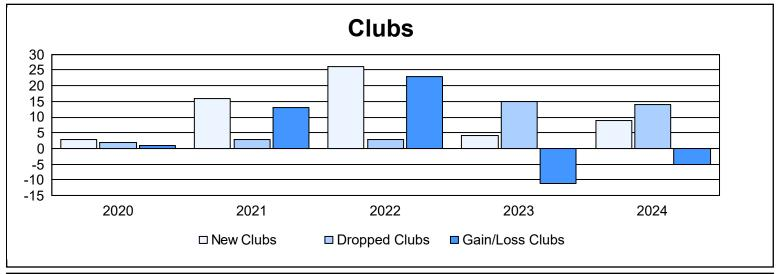
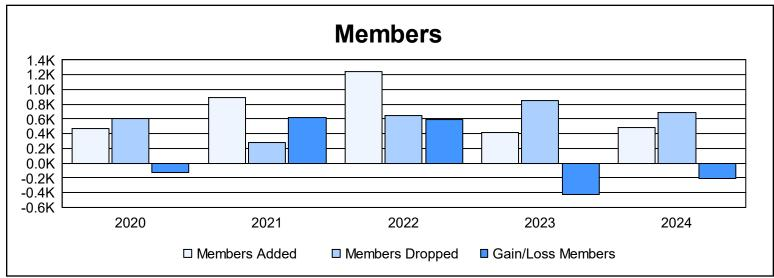
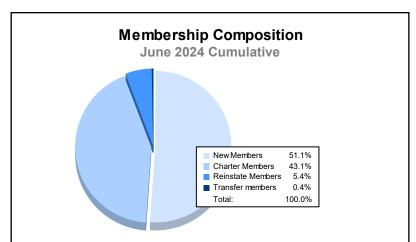
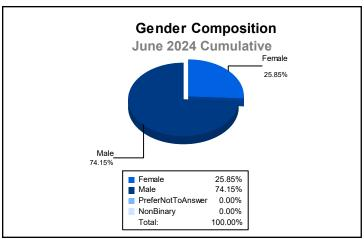
District 317 E As of June 2024 Cumulative

Year	New Clubs	Dropped Clubs	Gain/ Loss Clubs	New Members	Charter Members	Reinstate Members	Transfer Members	Total Member Added	Total Members Dropped	Gain/ Loss Members
2019-2020	3	2	1	134	220	97	17	468	600	-132
2020-2021	16	3	13	419	452	8	14	893	279	614
2021-2022	26	3	23	523	693	25	4	1,245	649	596
2022-2023	4	15	-11	210	200	4	2	416	845	-429
2023-2024	9	14	-5	248	209	26	2	485	689	-204
Average	12	7	4	307	355	32	8	701	612	89









MBR0065 Page 2 of 2 8/14/2024 5:23:40PM